

December 7, 2023 | 11:00 a.m. PT

Measuring Advanced
Primary Care in California:
Pilot Results and the Path
Forward

CQC Public Webinar Series





California Quality Collaborative

Advancing the quality and efficiency of the outpatient health care delivery system by creating scalable, measurable improvement.

Launched in 2007, CQC is a **multi-stakeholder program** of the Purchaser Business Group on Health (PBGH) and is supported through core funding from health plans sharing a delivery system

Identifies and spreads best practices across outpatient delivery system in California

Trains 2,000 individuals from 250 organizations each year

CQC's track record includes **20% relative improvement** in clinical outcomes and 10:1 ROI

Sponsors



























Integrated Healthcare Association

We bring the health care community together to solve industry-wide challenges that stand in the way of high-quality, affordable, equitable care.



Who we are

A non-profit business league funded by the health care industry to make the system work better for everyone

Our board of directors includes leaders from across the health care industry



What we do

We align health care around shared goals and new possibilities

We use data and insights to help everyone improve

We build what's needed to drive lasting change

Today's Speakers



Dolores Yanagihara
Vice President of
Strategic Initiatives,
Integrated Healthcare Association



Lindsay Petersen
Senior Manager,
Advanced Primary Care
California Quality Collaborative



Julia Logan, MD
Chief Clinical Director,
California Public Employees
Retirement System (CalPERS)



Todd May, MD
Vice President
Medical Director,
Health Net



Khanh Nguyen, PharmD
Chief Executive Officer,
Cozeva



Lance Lang, MD
Clinical Advisor,
California Quality Collaborative



Agenda

Today, we will:



Understand the goals of the Advanced Primary Care Measurement Pilot



Review results on primary care performance at the practice level across California



Hear reactions from stakeholders



Consider health care system actions to drive better data collection and outcomes improvement



Why Focus on Primary Care?



Primary care is:

- The foundation of a high-functioning health care system
- A driver that lowers population mortality when supply and access increase
- A common good that should be promoted by responsible public policy
- Under resourced and slowly dying in the United States







What is Advanced Primary Care (APC)?

Two-part definition, built by PBGH's CQC, IHA and stakeholders



1. Attributes:

Highlights include:

- Easily accessible care team
- Support for the whole person (medical, behavioral, social needs met)
- Everyone has an optimal experience and outcomes (equity)

APC Attributes

2. Measure Set

Focused on:

- Outcomes
- Adult & pediatric (while keeping it small)
- Alignment
- Innovation but also reality of what the system can report

APC Measures Set

APC Measure Set

ii d Measure set		National		Industry Alignment			
Quality Domain	Measure	Quality Forum ID	Population	Commercial	Medi-Cal	Center for Medicare & Medicaid Services	Department of Managed Health Care
	Asthma Medication Ratio	1800	Pediatric/Adult	•	•	•	•
	Childhood Immunization Status (Combo 10)*	0038	Pediatric	•	•	•	•
Health	Colorectal Cancer Screening*	0034	Adult	•			
Outcomes &	Controlling High Blood Pressure*	0018	Adult	•	•	•	
Prevention	Diabetes HbA1c Control*	0059/0575	Adult	•	•	•	•
	Immunizations for Adolescents	1407	Pediatric	•	•	•	•
Patient	Depression Screening and Follow- Up for Adolescents and Adults (DSF)	-	Pediatric/Adult	•	•	•	•
Reported Outcomes	Depression Remission or Response for Adolescents and Adults (DRR-E)**	-	Pediatric/Adult		•		
Patient Safety	Concurrent use of Opioids and Benzodiazepines was removed due to stakeholder feedback. A replacement will be chosen in 2023 during updates post testing.						
Patient Experience	Patient Experience (CG-CAHPS)	0005	Pediatric/Adult	•	•	•	•
	Emergency Department Visits	_	Pediatric/Adult	•			
High Value Care	Inpatient/Acute Hospital Utilization	_	Pediatric/Adult	•			
	Total Cost of Care	1604	Pediatric/Adult	•			

^{*} The National Committee for Quality Assurance (NCQA) and/or Covered California have prioritized these measures to be stratified across race, ethnicity.





^{**} A phased approach will be used for organizations not currently able to report.

The Reality for a Primary Care Practice in California



Solo Doc Practice 3,000 patients IPA 200 patients

IPA 300 patients

IPA 500 patients

IPA 750 patients

IPA 900 patients

Health Plan X Direct Network 150 patients

Health Plan Y Direct Network 200 patients Health Plan X

Health Plan Y

Health Plan Z



Advanced Primary Care Measurement Pilot: Goals

Thank you to these organizations for supporting:



oscar



Analyze advanced primary care measures using Integrated Healthcare Association's data and measurement processes











Use existing data for a new purpose: practice level assessment









Inform decisions to accelerate spread of advanced primary care





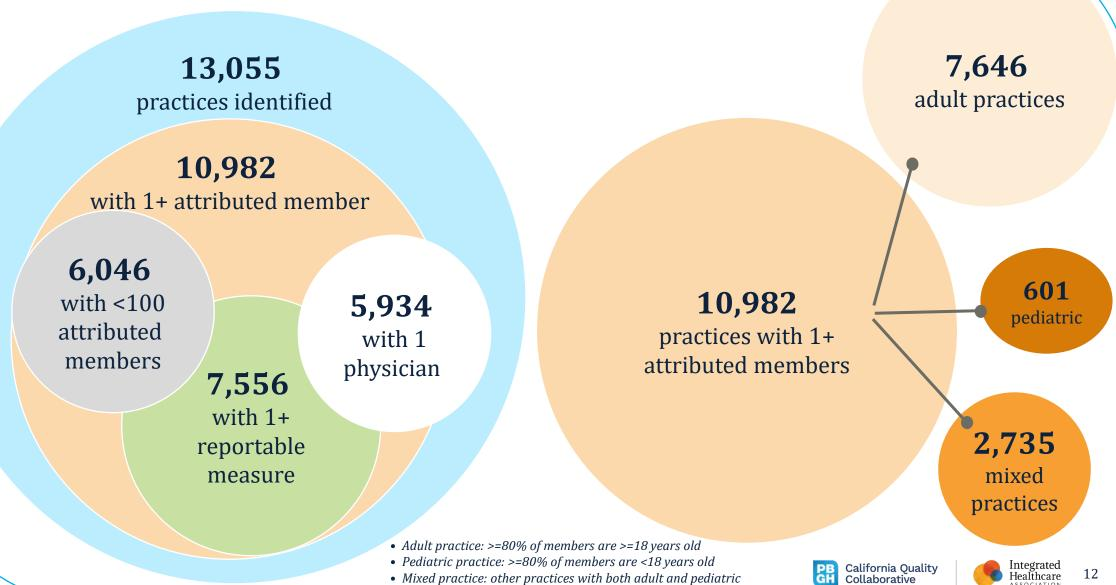


Purchaser Perspective

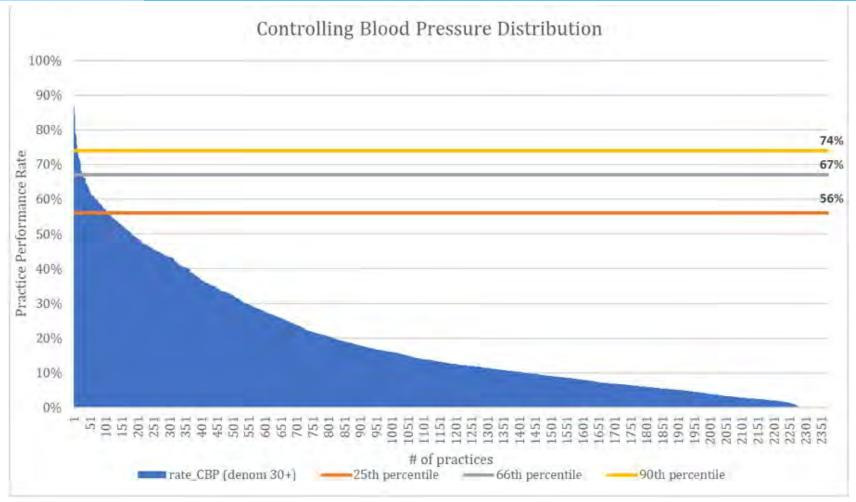
Julia Logan, MD California Public Employees Retirement System (CalPERS)



Practice Identification & Attribution Results



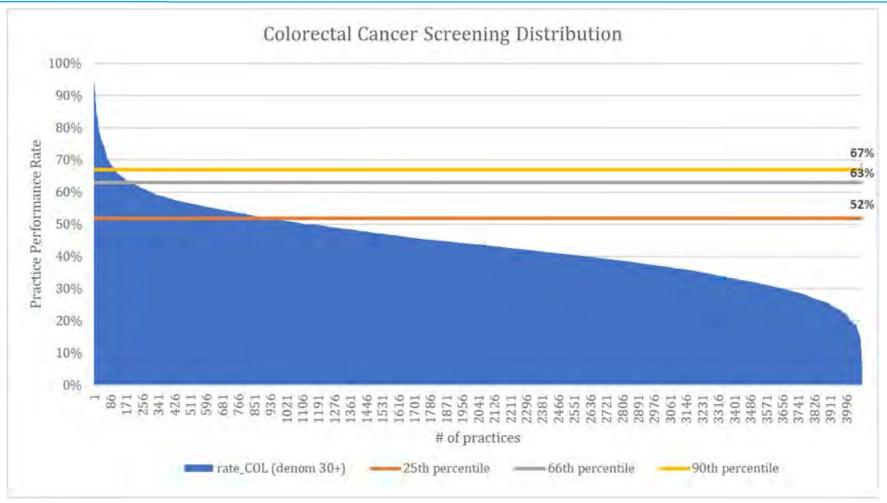
members that fall outside of the ranges above



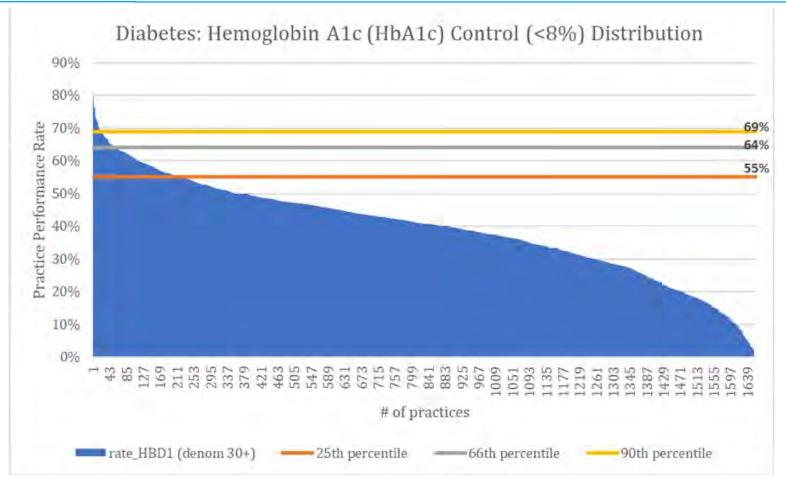
# of practices denominator of 30+	Average Rate	Range	# of practices above 25th percentile	# of practices above 66th percentile	# of practices above 90th percentile
2,372	19%	0 - 87%	106	27	8







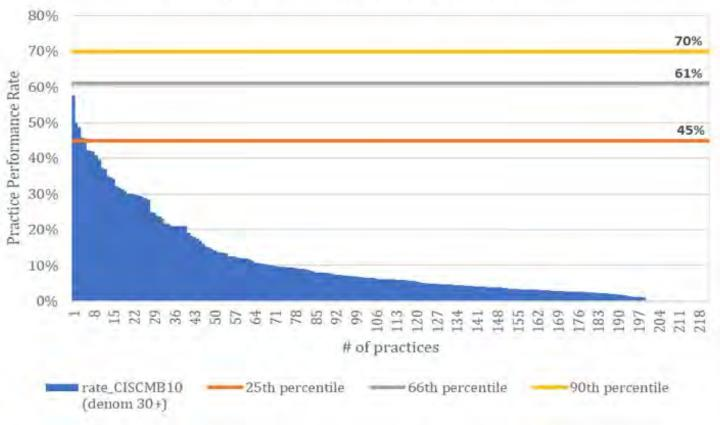
# of practices denominator of 30+	Average Rate	Range	# of practices above 25th percentile	# of practices above 66th percentile	# of practices above 90th percentile
4,089	44%	6 - 94%	923	199	112



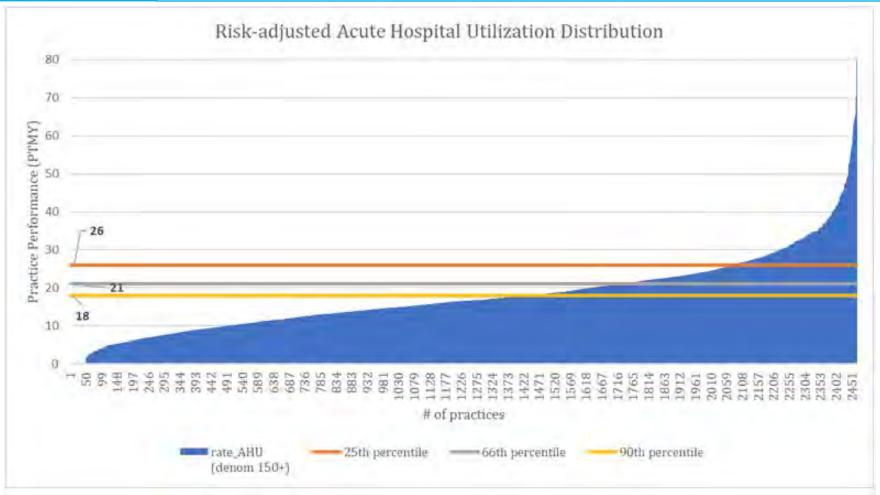
# of practices denominator of 30+	Average Rate	Range	# of practices above 25th percentile	# of practices above 66th percentile	# of practices above 90th percentile
1,661	55%	0 - 80%	226	58	19



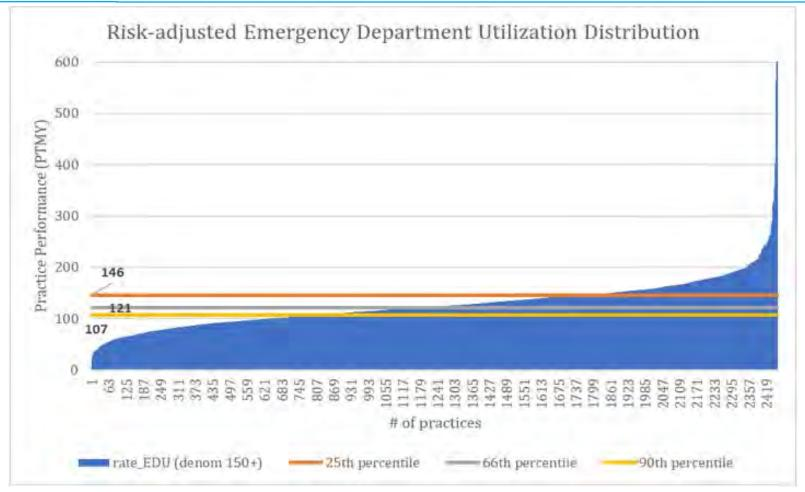
Childhood Immunizations Distribution



	# of practices with sufficient denominator	Average Rate	Range	# of practices above 25th percentile	# of practices above 66th percentile	
30+	221	10%	0 - 58%	5	0	0
11+	482	9%	0 - 58%	6	0	0



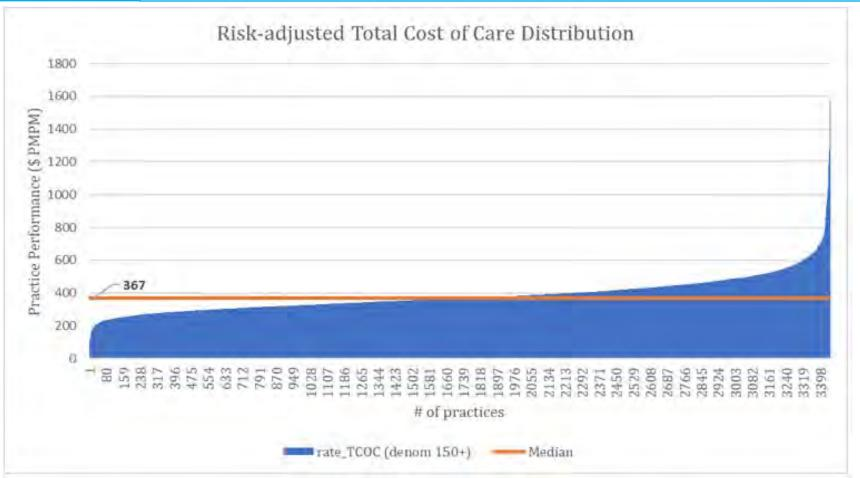
# of practices denominator of 150+	Average Rate	Range	# of practices below 25th percentile	# of practices below 66th percentile	# of practices below 90th percentile
2,468	18 PTMY	0 – 174 PTMY	2,070	1,720	1,428



# of practices denominator of 150+	Average Rate	Range	# of practices below 25th percentile	# of practices below 66th percentile	# of practices below 90th percentile
2,462	129 PTMY	19 - 817 PTMY	1,769	1,154	809







# of practices denominator of 150+	Median	Range
3,442	\$367 PMPM	\$86 - 1571 PMPM

Key Takeaways for the California Health System

Broadly, this pilot indicates the California health system needs:

1. Expansion of data exchange capabilities



- Better infrastructure for clinical data reporting at the point of care
- Payers and purchasers align and collaborate to alleviate administrative burden

2. Comprehensive views of performance at practices, across payers, products, populations



- Interoperability
 of systems,
 standard data
 specifications,
 and alignment of
 formats
- Stratification across demographic variables to uncover disparities

3. Performance improvement



4. Support for the delivery system to do 1-3



 Additional resources such as shared tools, technical assistance and team support




Questions & Answers





Further Reading



More detail about the APC Measurment Pilot can be found in this issue brief: Measuring Advanced Primary Care in California, Pilot Results and the Path Forward.

Click Here to Read Publication



Thank you!



Dolores YanagiharaVice President of
Strategic Initiatives,
Integrated Healthcare Association



Lindsay Petersen
Senior Manager,
Advanced Primary Care
California Quality Collaborative



Julia Logan, MD Chief Clinical Director, California Public Employees Retirement System (CalPERS)



Todd May, MD
Vice President
Medical Director,
Health Net



Khanh Nguyen, PharmD
Chief Executive Officer,
Cozeva



Lance Lang, MD
Clinical Advisor,
California Quality Collaborative



Stay Connected to CQC and IHA



• Visit CQC's website to access webinar materials: pbgh.org/program/california-quality-collaborative



Sign-up to receive our newsletters:
 pbgh.org/cqc-newsletter-sign-up-page
 pages.iha.org/subscribe



Join in on the conversation on social media:
 <u>CQC LinkedIn | CQC X (Twitter) | IHA LinkedIn | IHA X (Twitter)</u>



Email us with questions or feedback:
 <u>cqcinfo@pbgh.org</u>

Thank you!



